Oracle® Hospitality BellaVita Reports Manual Release 2.7

March 2016



Copyright © 1987, 2016, Oracle and/or its affiliates. All rights reserved.

This software and related documentation are provided under a license agreement containing restrictions on use and disclosure and are protected by intellectual property laws. Except as expressly permitted in your license agreement or allowed by law, you may not use, copy, reproduce, translate, broadcast, modify, license, transmit, distribute, exhibit, perform, publish, or display any part, in any form, or by any means. Reverse engineering, disassembly, or decompilation of this software, unless required by law for interoperability, is prohibited.

The information contained herein is subject to change without notice and is not warranted to be error-free. If you find any errors, please report them to us in writing.

If this software or related documentation is delivered to the U.S. Government or anyone licensing it on behalf of the U.S. Government, then the following notice is applicable:

U.S. GOVERNMENT END USERS: Oracle programs, including any operating system, integrated software, any programs installed on the hardware, and/or documentation, delivered to U.S. Government end users are "commercial computer software" pursuant to the applicable Federal Acquisition Regulation and agency-specific supplemental regulations. As such, use, duplication, disclosure, modification, and adaptation of the programs, including any operating system, integrated software, any programs installed on the hardware, and/or documentation, shall be subject to license terms and license restrictions applicable to the programs. No other rights are granted to the U.S. Government.

This software or hardware is developed for general use in a variety of information management applications. It is not developed or intended for use in any inherently dangerous applications, including applications that may create a risk of personal injury. If you use this software or hardware in dangerous applications, then you shall be responsible to take all appropriate fail-safe, backup, redundancy, and other measures to ensure its safe use. Oracle Corporation and its affiliates disclaim any liability for any damages caused by use of this software or hardware in dangerous applications.

Oracle and Java are registered trademarks of Oracle and/or its affiliates. Other names may be trademarks of their respective owners.

Intel and Intel Xeon are trademarks or registered trademarks of Intel Corporation. All SPARC trademarks are used under license and are trademarks or registered trademarks of SPARC International, Inc. AMD, Opteron, the AMD logo, and the AMD Opteron logo are trademarks or registered trademarks of Advanced Micro Devices. UNIX is a registered trademark of The Open Group.

This software or hardware and documentation may provide access to or information on content, products, and services from third parties. Oracle Corporation and its affiliates are not responsible for and expressly disclaim all warranties of any kind with respect to third-party content, products, and services. Oracle Corporation and its affiliates will not be responsible for any loss, costs, or damages incurred due to your access to or use of third-party content, products, or services.

Contents

Pr	reface	4
	Audience	4
	Customer Support	4
	Documentation	4
	Revision History	4
1	Jasper Reports	5
	Account Report	5
	Voucher Reports	5
	Stock of articles	7
	Journal reports	8
	Subscription reports	13
	Turnover reports	15
	Employee Commission List	
	Stock movements	23
2	Crystal Reports	25
	Administration	26
	Lists	26
	Accounting	27
	Journals	27
	Statistics	28
	Occupation	28
	Turnover	30
	Top-Ten	30
	Forecast	31

Preface

This document has been created to provide a general overview on reports in BellaVita. It gives an explanation for the two types, Jasper and Crystal Reports.

Audience

This guide is intended for system users and system administrators familiar with BellaVita.

Customer Support

To contact Oracle Customer Support, access My Oracle Support at the following URL: https://support.oracle.com

When contacting Customer Support, please provide the following:

- Product version and program/module name
- Functional and technical description of the problem (include business impact)
- Detailed step-by-step instructions to re-create
- Exact error message received
- Screen shots of each step you take

Documentation

Oracle Hospitality product documentation is available on the Oracle Help Center at http://docs.oracle.com/en/industries/hospitality/

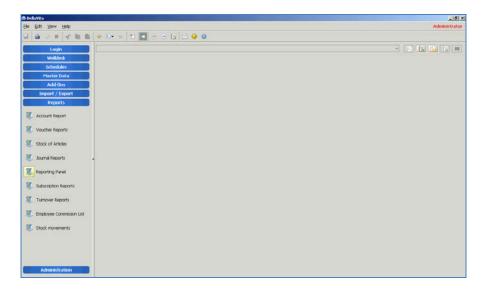
Revision History

Date	Description of Change
June 19, 2013	 Initial publication. Document Version Number: 1.0

4 Preface

1 Jasper Reports

The Jasper reports are system defaults, which we cannot customize. These reports are available from the Main Menu – Reports option:



Account Report

Displayed information: Membership accounts, their payment and payout.

What kind of account has been sold for whom for what price and payment method the customer paid for it, what is the account number and what date has been sold.



Voucher Reports

Displayed information: Vouchers registered in BellaVita. This report displays the voucher number, the type of the voucher, the date of creation of the voucher, validity; who paid for the voucher (orderer) and who receives the voucher; what amount remaining from the total value of the voucher. Filters available: as listed below.

Cancelled vouchers




Cashed vouchers




Cashed vouchers by status




Outstanding vouchers: vouchers that have not been fully redeemed or cancelled.



• Sold vouchers: all created vouchers that have been paid for.

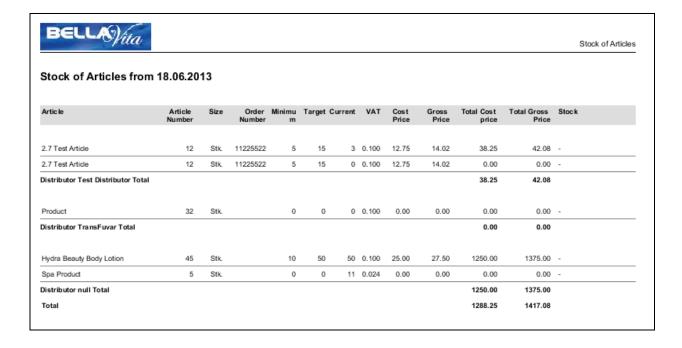


Unsold vouchers: created vouchers for which there was no sale to conclude the transaction.



Stock of articles

This report displays a list about all the articles on stock. The articles are grouped by distributors. You can specify the minimum stock – if reached system warns you –, target stock – this is the optimal stock –, and the current stock. Besides you can see the cost price by each and in total; and the gross price by each and in total.

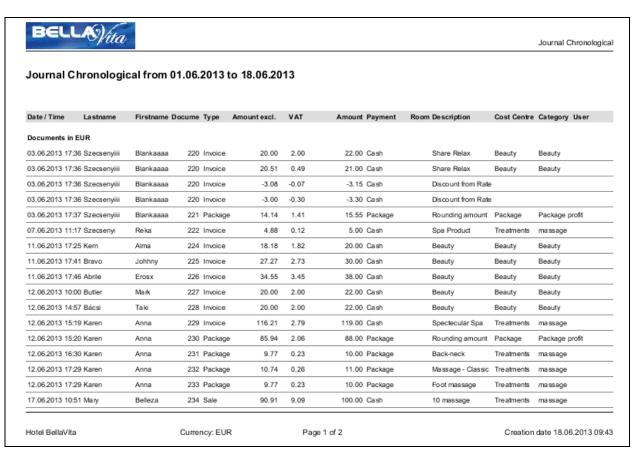


Journal reports

Under journal reports you can find the documents are created in BellaVita during a specific daterange.

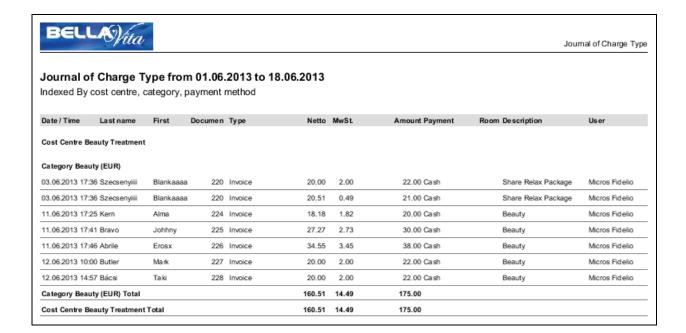
Journal chronological

Displayed information: list is arranged by the date of creation of the documents. Shows the name of the guest, what type of article or service did guest consume, and what payment method they paid for them. The list shows also cost centre and category.



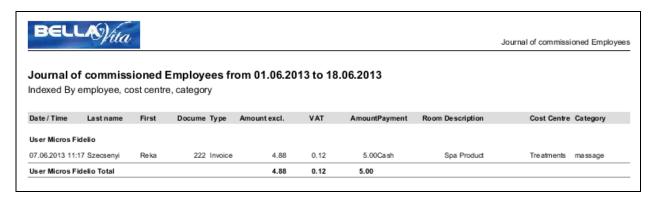
Journal of Charge Type

Displayed information: name of the guest, what type of article or service did the guest consume, and what payment method they paid for them. The document is arranged by charge type.



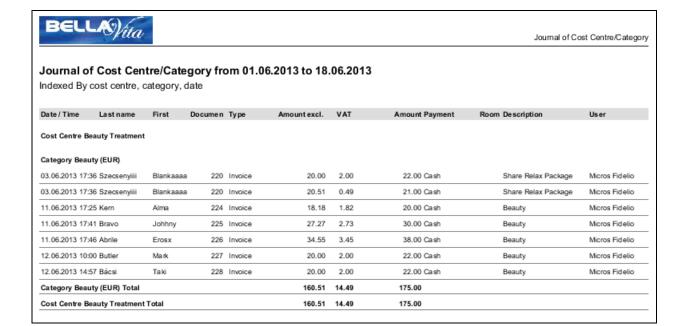
Journal of Commissioned Employee

Displayed information: name of the guest, what type of article or service did the guest consume, and what payment method they paid for them. The document is arranged by users.



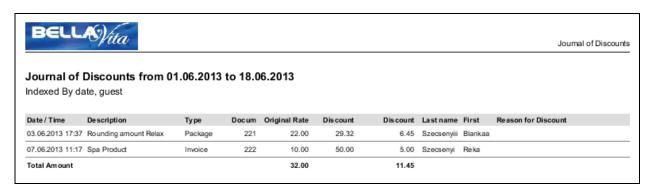
Journal of Cost Centre/Category

Displayed information: name of the guest, what type of article or service did the guest consume, and what payment method they paid for them. The document is arranged by cost centre/category and date.



Journal of Discounts

This report shows the given discounts in a specific time range. Displayed information: name of the guest, what type of article or service did the guest consume, the original rate and discount rate and what was the reason for discount.



Journal of Document Numbers

This report shows the document numbers in a specific time range. Displayed information: name of the guest, document arranged by document numbers, what was the price of article/service, payment method, what kind of article or service the guest consumed, cost centre/category.



Journal of Document Numbers from 01.06.2013 to 18.06.2013

Indexed By cost centre, category, date

Date / Time	Last name	First	Docume Type	Amount excl.	VAT	Amount	Payment	Room Description	Cost Centre	Category User
null EUR										
03.06.2013 17:	36 Szecsenyiii	Blankaaaa	220 Invoice	20.00	2.00	22.00	Cash	Share Relax	Beauty	Beauty
03.06.2013 17	36 Szecsenyiiii	Blankaaaa	220 Invoice	20.51	0.49	21.00	Cash	Share Relax	Beauty	Beauty
03.06.2013 17:	36 Szecsenyiii	Blankaaaa	220 Invoice	-3.00	-0.30	-3.30	Cash	Discount from Rate	9	
03.06.2013 17:	36 Szecsenyiii	Blankaaaa	220 Invoice	-3.08	-0.07	-3.15	Cash	Discount from Rate	•	
03.06.2013 17:	37 Szecsenyiii	Blankaaaa	221 Package	14.14	1.41	15.55	Package	Rounding amount	Package	Package profit
07.06.2013 11:	:17 Szecsenyi	Reka	222 Invoice	4.88	0.12	5.00	Cash	Spa Product	Treatments	massage
11.06.2013 17	25 Kern	Alma	224 Invoice	18.18	1.82	20.00	Cash	Beauty	Beauty	Beauty
11.06.2013 17	41 Bravo	Johhny	225 Invoice	27.27	2.73	30.00	Cash	Beauty	Beauty	Beauty
11.06.2013 17	46 Abrile	Erosx	226 Invoice	34.55	3.45	38.00	Cash	Beauty	Beauty	Beauty
12.06.2013 10	00 Butler	Mark	227 Invoice	20.00	2.00	22.00	Cash	Beauty	Beauty	Beauty
12.06.2013 14	57 Bácsi	Taki	228 Invoice	20.00	2.00	22.00	Cash	Beauty	Beauty	Beauty
12.06.2013 15	19 Karen	Anna	229 Invoice	116.21	2.79	119.00	Cash	Spectecular Spa	Treatments	massage
12.06.2013 15	20 Karen	Anna	230 Package	85.94	2.06	88.00	Package	Rounding amount	Package	Package profit
12.06.2013 16	30 Karen	Anna	231 Package	9.77	0.23	10.00	Package	Back-neck	Treatments	massage
12.06.2013 17	29 Karen	Anna	232 Package	10.74	0.26	11.00	Package	Massage - Classic	Treatments	massage
12.06.2013 17	29 Karen	Anna	233 Package	9.77	0.23	10.00	Package	Foot massage	Treatments	massage
17.06.2013 10	51 Mary	Belleza	234 Sale	90.91	9.09	100.00	Cash	10 massage	Treatments	massage

Journal of Payment Method

This document shows all the payments arranged by payment method, i.e. you can see in this picture all the payments made by American express card. Displayed information: name of guest, amount of sale, date/time of sale, what has been sold for customer, and cost centre/category.






Journal of Payment Method from 01.06.2013 to 18.06.2013

By payment method, cost center, category

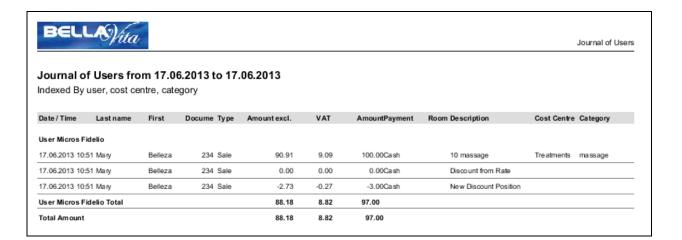
Last name	First name	Room Docume Type	Amount excl.	VAT	Amount Date / Time	Description	Cost Center	Category User
Payment Meth	od Cash							
Payment Meth	od Cash (EUR)							
Szecsenyiii	Blankaaaa	220 Invoice	20.00	2.00	22.00 03.06.2013 17:36	Share Relax	Beauty	Beauty
Szecsenyiii	Blankaaaa	220 Invoice	20.51	0.49	21.00 03.06.2013 17:36	Share Relax	Beauty	Beauty
Szecsenyiii	Blankaaaa	220 Invoice	-3.00	-0.30	-3.30 03.06.2013 17:36	Discount from Rate		
Szecsenyiii	Blankaaaa	220 Invoice	-3.08	-0.07	-3.15 03.06.2013 17:36	Discount from Rate		
Szecsenyi	Reka	222 Invoice	4.88	0.12	5.00 07.06.2013 11:17	Spa Product	Treatments	massage
Kern	Alma	224 Invoice	18.18	1.82	20.00 11.06.2013 17:25	Beauty	Beauty	Beauty
Bravo	Johhny	225 Invoice	27.27	2.73	30.00 11.06.2013 17:41	Beauty	Beauty	Beauty
Abrile	Erosx	226 Invoice	34.55	3.45	38.00 11.06.2013 17:46	Beauty	Beauty	Beauty
Butler	Mark	227 Invoice	20.00	2.00	22.00 12.06.2013 10:00	Beauty	Beauty	Beauty
Bácsi	Taki	228 Invoice	20.00	2.00	22.00 12.06.2013 14:57	Beauty	Beauty	Beauty
Karen	Anna	229 Invoice	116.21	2.79	119.00 12.06.2013 15:19	Spectecular Spa	Treatments	massage
Mary	Belleza	234 Sale	90.91	9.09	100.00 17.06.2013 10:51	10 massage	Treatments	massage
Mary	Belleza	234 Sale	0.00	0.00	0.00 17.06.2013 10:51	Discount from Rate		
Mary	Belleza	234 Sale	-2.73	-0.27	-3.00 17.06.2013 10:51	New Discount		
Payment Meth	od Cash Total (14	Transactions, EUR)	363.70	25.85	389.55			

Journal of Redemptions / Credits




Journal of Users

This report shows all the sales arranged by users. The displayed information: date of sale, name of guest, amount of sale, payment method, product or service sold, cost centre/category.



Subscription reports

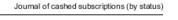
• Cancelled subscriptions



Cashed subscriptions



· Cashed subscriptions (by status)






Journal of cashed subscriptions (by status) from 01.06.2013 - 18.06.2013

Number	Description Status	created	Owner (Guest Number)	Receiver (Guest Number)	remaining	Remaining Value	Sales Value remaining	Quantity
Cost Center - Su	ubscriptions							
Cost Center - Subscriptions Total					null	null	null	
Total					null	null	null	


Presently open subscriptions



Sold subscriptions: all created subscriptions that have been paid for.



 Unsold subscriptions: created subscriptions for which there was no sale to conclude the transaction.




Turnover reports

Article Sales
 This report shows from which article how many were sold for what price.

BELLA Vita					
Grua				,	Article Sales
Hotel BellaVita Spa avenue 1 CH-8000 Zürich Switzerland					
Article Sales from 01.06.2013	to 18.06.2013				
Article	Article	Quanti	Net	VAT	Amount
Revenue					
Spa Product	5	1.0	4.88	0.12	5.00
Total Revenu		1.0	4.88	0.12	5.00
Total EUR null EUR			4.88	0.12	5.00
Total EUR		1.0	4.88	0.12	5.00

• Employee Turnover



Offer and Package Turnover



Offers and Package Turnover

Hotel BellaVita Spa avenue 1 CH-8000 Zürich Switzerland

Offers and Package Turnover from 01.06.2013 to 18.06.2013

Offers	Number	Quantity	Net	VAT	Turnover
Offers à la carte					
Beauty	31	5	120.00	12.00	132.00
Offers à la carte		5	120.00	12.00	132.00
Package-Offers					
Back-neck massage	7	1	9.77	0.23	10.00
Foot massage	1	1	9.77	0.23	10.00
Massage - Classic	2	1	10.74	0.26	11.00
Package-Offers		3	30.28	0.72	31.00
Total		8	150.28	12.72	163.00

Turnover Cost Center/Category
 This report breaks up the turnover by charge type.



Hotel BellaVita Spa avenue 1 CH-8000 Zürich Switzerland

Turnover Cost Center/Category from 01.06.2013 to 18.06.2013

Revenue

not prepaid

Charge Type	Quantity	Net	VAT	Amount
	2	-2.73	-0.27	-3.00
Beauty Treatments	5	120.00	12.00	132.00
Package Profit and Loss	2	100.08	3.47	103.55
massage	5	126.07	9.93	136.00
Total		343.42	25.13	368.55

Non Revenue

not prepaid

Charge Type	Quantity	Net	VAT	Amount
	2	-6.08	-0.37	-6.45
Beauty Treatments	2	40.51	2.49	43.00
massage	1	116.21	2.79	119.00
Total		150.64	4.91	155.55
Total Non Revenue EUR		150.64	4.91	155.55
Total Revenu EUR		343.42	25.13	368.55
Total EUR		494.06	30.04	524.10
Total		494.06	30.04	524.10

Turnover Cost Centre



Hotel BellaVita Spa avenue 1 CH-8000 Zürich Switzerland

Turnover Cost Center/Category from 01.06.2013 to 18.06.2013

Revenue

not prepaid

Charge Type	Quantity	Net	VAT	Amount
	2	-2.73	-0.27	-3.00
Beauty Treatments	5	120.00	12.00	132.00
Package Profit and Loss	2	100.08	3.47	103.55
massage	5	126.07	9.93	136.00
Total		343.42	25.13	368.55

Non Revenue

not prepaid

Quantity	Net	VAT	Amount
2	-6.08	-0.37	-6.45
2	40.51	2.49	43.00
1	116.21	2.79	119.00
	150.64	4.91	155.55
	150.64	4.91	155.55
	343.42	25.13	368.55
	494.06	30.04	524.10
	494.06	30.04	524.10
	2	2 -6.08 2 40.51 1 116.21 150.64 150.64 343.42 494.06	2 -6.08 -0.37 2 40.51 2.49 1 116.21 2.79 150.64 4.91 150.64 4.91 343.42 25.13 494.06 30.04

Turnover Overview
 This report breaks up the turnover by offers and articles.

Turnover Overview



Hotel BellaVita Spa avenue 1 CH-8000 Zürich Switzerland

Turnover Overview from 01.06.2013 to 18.06.2013

Revenue

not prepaid

Turnover Group	Quantity	Net	VAT	Amount
Article	1	4.88	0.12	5.00
Offer	8	150.28	12.72	163.00
Package	2	100.08	3.47	103.55
Total		255.24	16.31	271.55

Non Revenue

not prepaid

Turnover Group	Quantity	Net	VAT	Amount
Package	5	150.64	4.91	155.55
Total		150.64	4.91	155.55
Total Non Revenue EUR		150.64	4.91	155.55
Total Revenu EUR		255.24	16.31	271.55
Total EUR		405.88	21.22	427.10
Total		405.88	21.22	427.10

Turnover Packages



Turnover Packages

Hotel BellaVita Spa avenue 1 CH-8000 Zürich Switzerland

Turnover Packages from 01.06.2013 to 18.06.2013

Package	Number	Quantity	Net	VAT	Amount
Relax Package	42	4	34.43	2.12	36.55
Spectecular Spa Package	10	1	116.21	2.79	119.00
Total		5	150.64	4.91	155.55

• Turnover Payment Method relevant to sales



Hotel BellaVita Spa avenue 1 CH-8000 Zürich Switzerland

Turnover Payment Method relevant to sales from 01.06.2013 to 18.06.2013

Revenue

not prepaid

Payment Method	Net	VAT	Amount
Cash	213.06	20.94	234.00
Package	130.36	4.19	134.55
Total not prepaid (Revenue)	343.42	25.13	368.55
Total Revenu	343.42	25.13	368.55
Non Revenue			
not prepaid			
Payment Method	Net	VAT	Amount
Cash	150.64	4.91	155.55
Total not prepaid (Non Revenue)	150.64	4.91	155.55

150.64	4.91	155.55
150.64	4.91	155.55
150.64	4.91	155.55
150.64	4.91	155.55
343.42	25.13	368.55
494.06	30.04	524.10
494.06	30.04	524.10
	150.64 150.64 150.64 343.42 494.06	150.64 4.91 150.64 4.91 150.64 4.91 343.42 25.13 494.06 30.04

• Turnover by Facilities
This report shows turnover broken up by facilities.



Turnover by Facilities

Turnover by Facilities from 01.06.2013 to 18.06.2013

Facility	Quantity	Net	VAT	Turnover
Beauty	6	140.00	14.00	154.00
Massage Room 1	3	30.28	0.72	31.00
Total EUR		170.28	14.72	185.00

Turnover by Offers
 This report shows turnover broken up by offers.





Hotel BellaVita Spa avenue 1 CH-8000 Zürich Switzerland

Turnover by Offers from 01.06.2013 to 18.06.2013

Offer	Number	No. of	Net	VAT	Turnover
Back-neck massage	7	1	9.77	0.23	10.00
Beauty	31	5	120.00	12.00	132.00
Foot massage	1	1	9.77	0.23	10.00
Massage - Classic	2	1	10.74	0.26	11.00
Total		8	150.28	12.72	163.00

Turnover by Payment Method
 This report shows turnover broken up by payment methods.



Turnover by Payment Method

Hotel BellaVita Spa avenue 1 CH-8000 Zürich Switzerland

Turnover by Payment Method from 01.06.2013 to 18.06.2013

Payment Method	Net	VAT	Amount
not prepaid			
Cash	363.70	25.85	389.55
Package	130.36	4.19	134.55
Total not prepaid	494.06	30.04	524.10
Total Non Revenue EUR	150.64	4.91	155.55
Total Revenu EUR	343.42	25.13	368.55
Total EUR	494.06	30.04	524.10
Total	494.06	30.04	524.10

• Turnover of Payment Method turnover relevant (incl. Account transactions)

BELLAVita	Tum	over of payr	ment method
Hotel BellaVita Spa avenue 1 CH-8000 Zürich Switzerland			
Turnover of payment method from 01.06.2013 to	18.06.2013		
Sales Transactions			
Revenue			
not prepaid			
Payment Method	Net	VAT	Amount
Cash	213.06	20.94	234.00
Package	130.36	4.19	134.55
Total not prepaid (Revenue)	343.42	25.13	368.55
Total Revenu	343.42	25.13	368.55
Non Revenue			
not prepaid			
Payment Method	Net	VAT	Amount
Cash	150.64	4.91	155.55
Total not prepaid (Non Revenue)	150.64	4.91	155.55
Total Non Revenue	150.64	4.91	155.55
Total Sales Transactions	494.06	30.04	524.10
Total Non Revenue EUR	150.64	4.91	155.55
Total Revenu EUR	343.42	25.13	368.55
Total EUR	494.06	30.04	524.10
Total	494.06	30.04	524.10

Employee Commission List

Displayed information: Turnover relevant offers, articles and employees.

The report shows the commissionable turnover of the employees. Firstly the list can be created by charge types. Second filter can be set by employee- / sale type. The list can be filtered by articles and offers.



Stock movements

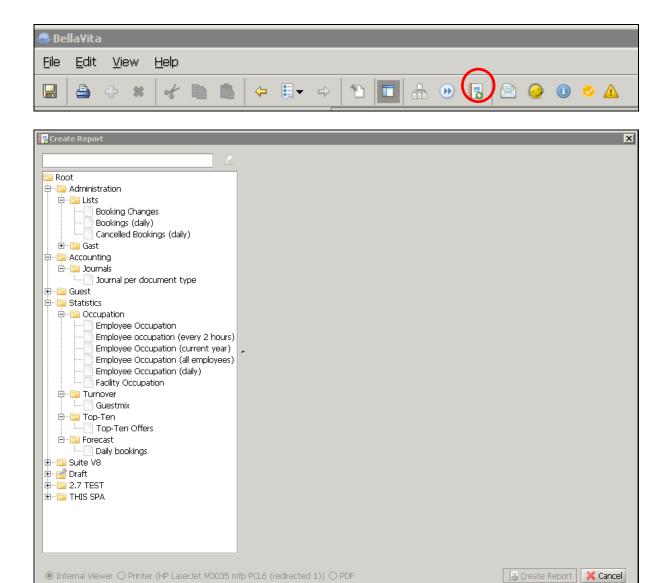
• Stock movements (Standard filter)

Stock Mov	ements								
Filter Print Date	Stock: Main 17.04.2012		inge: 01.04.2012 - 01.05	5.2012					
Stock Article Main Stock	Date	Туре	Target Stock/Invoice Nb	Comment	Unit	Incoming	Outgoing	Transfer	Total Purchase Total Sales Price
Body lotion, Art.l	Nb. 7								
	04.04.2012	15:08Incoming Stoc	k	Store	item	1.0			
	04.04.2012	15:10Outgoing Stoc	k		item		1.0		
	04.04.2012	15:11Incoming Stoc	k Sale, Document Number 2		item	1.0			
	04.04.2012	15:13Incoming Stoc	k Redemption, Document Numb	er 9	item	1.0			
	04.04.2012	15:15Outgoing Stoc	k Sale, Document Number 10		item		1.0		
	04.04.2012	15:22Outgoing Stoc	k Package Posting, Document		item		1.0		
	06.04.2012	15:29Outgoing Stoc	k Sale, Document Number 15		item		1.0		
	11.04.2012	17:14Incoming Stoc	k	Store	item	20.0			
					Total	23.0	4.0	0.0	0

Stock movements of particular articles

2 Crystal Reports

These reports are available from the reports option of the top toolbar:




Administration

Lists

Booking Changes

This report shows what kind of changes were made, what was the original value and what is the new value, who made the change on which guest's booking and when was this change made. You can filter the time frame of this report, here E.g. 3/1/2012 - 4/19/2012.



Bookings (daily)
 This report shows what kinds of treatments are made in which treatment room, by which employee for which guest and what time.

	ciripi	oyee for which guest and wh	iat time.		
BEL	LĄ	Vita			
All Boo	kinas	(daily)			
between: 14.	_	, -,			
perween, 14.	.06.13 - 1	0.06.13			Single Offer
Reference	Web	Time Treatment	Facility	Employee	Guest(Paying Guest)
15.06.13 173		13:05-13:35 Back-neck massage	Massage Room 1	Employee 2 Test Fulltime	consumed(Active) Blanka BellaVita
					Entries consumed(Active): 1
14.06.13					reserved(Active)
186		14:30-15:00 Foot massage	Massage Room 1	Anett Employee	Frankie Muller
15.06.13 171		11:00-11:30 Foot massage	Massage Room 1	Employee 2 Test Fulttime	Alma Kem
17.06.13		11.00-11.50 Foot massage	massage recom r	Employee 2 rear alline	Anna ricin
189		10:55-11:25 Foot massage	Massage Room 1	Anett Employee	New CASH BV
192		12:55-13:25 Back-neck massage	Massage Room 1	Anett Employee	Annie Golub
191		14:45-15:15 NewOffer3	-	Generalist Employee	Alma Kem
190		16:25-16:55 Massage - Classic	Massage Room 1	Anett Employee	Anna Karen
18.06.13					
198		13:40-14:10 NewOffer1	-	Generalist Employee	Blanka BellaVita
197		14:00-14:30 NewOffer1	-	Anett Employee	testing 0720
					Entries reserved(Active): 8
					Multiple Offer
Reference	Web	Time Treatment	Facility	Employee	Guest(Paying Guest)
14.06.13					reserved(Active)
188		12:00-12:30 Beauty	Beauty	Anett Employee	Alma Kem
15.06.13 172		12:05-12:35 Beauty	Beauty	Anett Employee	Taki Bácsi
					Entries reserved(Active): 2

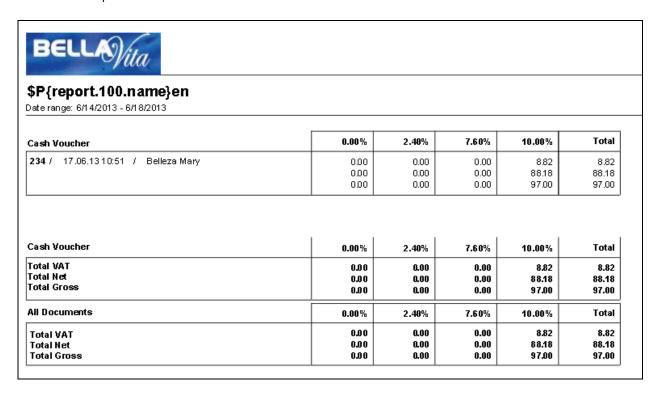
Cancelled Bookings (daily)
 This report shows the cancelled bookings during a specific time range. You can filter the time frame of this report.

199	16:00-1 6:30 Massage - Classic	•	date: 18.06.13.15:28 reason: modification\u000a	
199	16:00-16:30 Massage - Classic	•	date: 18.06.13 15:28	
199	16:00-16:30 Massage - Classic			
			reason: no show\u000a user: Fidelio Micros	Erosx Abrile
197	14:00-14:30 NewOffer1	-	reason: duplicate user: Fidelio Micros date: 18.06.13.15:27	testing 0720
198	13:40-14:10 NewOffer1	-	user: Fidelio Micros date: 18.06.13 15:27	Blanka Bella∀ita
8.06.13				reserved(Inactive
eference Web	Time Treatment	Facility	Cancellation	Single Offe Guest(Paying Guest)

Accounting

Journals

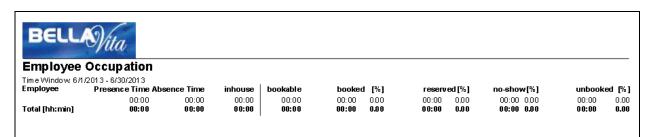
Journal per document type
 This report shows the sales and those VAT content.



Statistics

Occupation

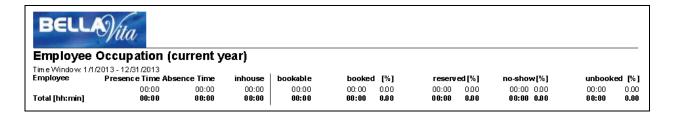
Employee Occupation > filter: all employees
 This report shows the occupation of all the employees. How many hours were they present, absent, bookable, booked in percents, reserved in percents, and no-show in percents, and unbooked in percents.



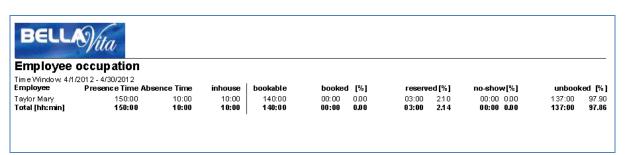
Employee Occupation (every 2 hours) > filter: all employees

	0000											
Employee Oc	cupation (da	aily)										
im e Window 09.06.20	13 - 15.06.2013											
09.06.2013	presence time	absence time	inhouse	bookable	booked	[%]	reserved	[%]	no-show	[%]	not book	ed [%]
	00:00	00:00	00:00	00:00	00:00	0.00	00:00	0.00	00:00	0.00	00:00	0.00
otal [hh:min]	00:00	00:00	00:00	00:00	00:00	0.00	00:00	0.00	00:00	0.00	00:00	0.00
otal - week 23 [hh:m	in] 00:00	00:00	00:00	00:00	00:00	0.00	00:00	0.0.0	00:00	0.00	00:00	0.00
10.06.2013	presence time	absence time	inhouse	bookable	booked	[%]	reserved	[%]	no-show	[%]	not book	ed [%]
	00:00	00:00	00:00	00:00	00:00	000	00:00	000	00:00	0.00	00:00	0.00
Fotal [hh:min]	00:00	00:00	00:00	00:00	00:00	0.00	00:00	0.00	00:00	0.00	00:00	0.00
Total - week 23 [hh:m	in] 00:00	00:00	00:00	00:00	00:00	0.00	00:00	0.00	00:00	0.00	00:00	0.00
11.06.2013	presence time	absence time	inhouse	bookable	booked	[%]	reserved	[%]	no-show	[%]	not book	ed [%]
	00:00	00:00	00:00	00:00	00:00	000	00:00	000	00:00	000	00:00	0.00
fotal [hh:min]	00:00	00:00	00:00	00:00	00:00	0.00	00:00	0.00	00:00	0.00	00:00	0.00
fotal - week 24 [hh:mi	in] 00:00	00:00	00:00	00:00	00:00	0.00	00:00	0.0.0	00:00	0.0.0	00:00	0.00
12.06.2013	presence time	absence time	inhouse	bookable	booked	[%]	reserved	[%]	no-show	[%]	not book	ed [%]
	00:00	00:00	00:00	00:00	00:00	000	00:00	0.00	00:00	0.00	00:00	0.00
otal [hh:min]	00:00	00:00	00:00	00:00	00:00	0.00	00:00	0.00	00:00	0.00	00:00	0.00
otal - week 24 [hh:m	in] 00:00	00:00	00:00	00:00	00:00	0.00	00:00	0.00	00:00	0.00	00:00	0.00
13.06.2013	presence time	absence time	inhouse	bookable	booked	[%]	reserved	[%]	no-show	[%]	not book	
	00:00	00:00	00:00	00:00	00:00	000	00:00	000	00:00	000	00:00	0.00
otal [hh:min]	00:00	00:00	00:00	00:00	00:00	0.00	00:00	0.00	00:00	0.00	00:00	0.00
Fotal - week 24 [hh:mi	in1 00:00	00:00	00:00	00:00	00:00	0.00	00:00	0.00	00:00	0.00	00:00	0.00

• Employee Occupation (current year) >filter: all employees This report shows all the data for the current year.



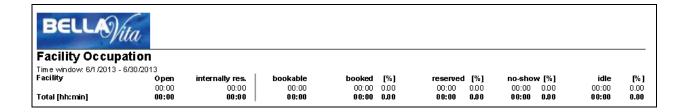
Employee Occupation (all employees)
 This report shows all the employee occupation data in separate rows.



Employee Occupation (daily) > filter: all employees
 This report shows the data per days in separate rows.

Employee Od	cupation (d	ailvì										
im e Window 09.06.2	•	.,										
09.06.2013	presence time	absence time	inhouse	bookable	booked	[%]	reserved	[%]	no-show	[%]	not book	od (%)
03.00.2073	00:00	00:00	00:00	00:00	00:00	000	00:00	0.00	00:00	0.00	00:00	0.00
[otal [hh:min]	00:00	00:00	00:00	00:00	00:00	0.00	00:00	0.00	00:00	0.00	00:00	0.00
ovar (minimum)	00.00	00.00	33.00	00.00	00.00	0.00	00.00	0.00	00.00	0.00	00.00	0.00
Fotal - week 23 [hh:n	nin] 00:00	00:00	00:00	00:00	00:00	0.00	00:00	0.00	00:00	0.00	00:00	0.00
10.06.2013	presence time	absence time	inhouse	bookable	booked	[%]	reserved	[%]	no-show	f%1	not book	ed [%]
	00:00	00:00	00:00	00:00	00:00	0.00	00:00	0.00	00:00	0.00	00:00	0.00
Total [hh:min]	00:00	00:00	00:00	00:00	00:00	0.00	00:00	0.00	00:00	0.0.0	00:00	0.00
			20.00	22.22	22.22							
Total - week 23 [hh:n	nin] 00:00	00:00	00:00	00:00	00:00	0.00	00:00	0.00	00:00	0.00	00:00	0.00
11.06.2013	presence time	absence time	inhouse	bookable	booked	[%]	reserved	[%]	no-show	[%]	not book	ed [%]
	00:00	00:00	00:00	00:00	00:00	00.0	00:00	00.0	00:00	000	00:00	0.00
Total [hh:min]	00:00	00:00	00:00	00:00	00:00	0.00	00:00	0.00	00:00	0.00	00:00	0.00
Total - week 24 [hh:n	nin] 00:00	00:00	00:00	00:00	00:00	0.00	00:00	0.00	00:00	0.00	00:00	0.00
12.06.2013	presence time	absence time	inhouse	bookable	booked	[%]	reserved	[%]	no-show	[%]	not book	ed [%]
	00:00	00:00	00:00	00:00	00:00	0.00	00:00	000	00:00	000	00:00	0.00
[otal [hh:min]	00:00	00:00	00:00	00:00	00:00	0.00	00:00	0.00	00:00	0.00	00:00	0.00
Total - week 24 [hh:n	nin] 00:00	00:00	00:00	00:00	00:00	0.0.0	00:00	0.00	00:00	0.00	00:00	0.00
13.06.2013	presence time	absence time	inhouse	bookable	booked	[%]	reserved	[%]	no-show	[%]	not book	od (%.)
TOTAL COLOR	00:00	00:00	00:00	00:00	00:00	0.00	00:00	0.00	00:00	0.00	00:00	0.00
[otal [hh:min]	00:00	00:00	00:00	00:00	00:00	0.0.0	00:00	0.00	00:00	0.00	00:00	0.00

• Facility Occupation > filter: all facilities
This report shows the occupation of all the facilities. The "Open" column shows all the opening times.



Turnover

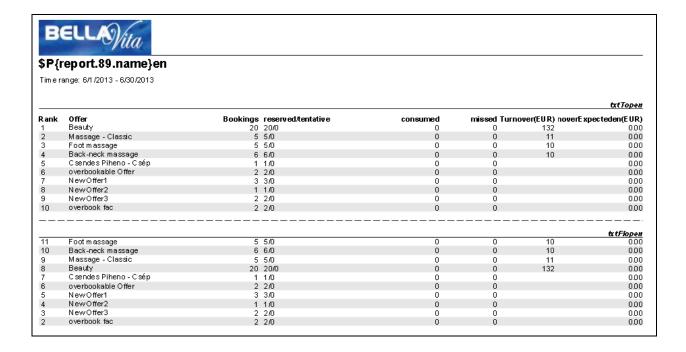
Guestmix

This report shows the generated turnover arranged by male and female guests and neutral that means the gender of the guest is not specified and if guest was member can also been seen. The report displays also the net and the gross turnover.

BELLA)									
Guestmix									
date range: 6/1/2013 - 6/30/2013 guest type	Number	мi× I	Offerdetails	Number	Mix	Turnover (net)	м×	Turnover (Brut)	Mix
	7	87.50 %		8	88.89 %	EUR 296.14	91.57 %	EUR 316.55	91.34 %
unknown	5	62.50 %	Article sale	2	22.22 %	4.88	1.51 %	5.00	1.44 %
			Offer	3	33.33 %	72.73	22.49 %	80.00	23.08 %
			Package	1	11.11 %	11621	35.93 %	119.00	34.34 %
VIP	2	25.00 %	Article sale	1	11.11 %	88.18	27.27 %	97.00	27.99 %
			Offer	0	0.00 %	0.00	0.00 %	0.00	0.00 %
			Package	1	11.11 %	14.14	4.37 %	15.55	4.49 %
male	1	12.50 %		1	11.11 %	EUR 2727	8.43 %	EUR 30.00	8.66 %
unknown	0	0.00 %	Article sale	0	0.00 %	0.00	0.00 %	0.00	0.00 %
			Offer	0	0.00 %	0.00	0.00 %	0.00	0.00 %
			Package	0	0.00 %	0.00	0.00 %	0.00	0.00 %
VIP	1	12.50 %	Article sale	0	0.00 %	0.00	0.00 %	0.00	0.00 %
			Offer	1	11.11 %	27.27	8.43 %	30.00	8.66 %
			Package	0	0.00 %	0.00	0.00 %	0.00	0.00 %
female	0	0.00 %		0	0.00 %	EUR 0.00	0.00 %	EUR 0.00	0.00 %
unknown	0	0.00 %	Article sale	0	0.00 %	0.00	0.00 %	0.00	0.00 %
			Offer	0	0.00 %	0.00	0.00 %	0.00	0.00 %
			Package	0	0.00 %	0.00	0.00 %	0.00	0.00 %
Total	8			9		EUR32341		EUR 346.55	

Top-Ten

Top-Ten Offers
 This report shows the ten best booked offers in a specific time range.



Forecast

Daily bookings

This report shows the future booking by daily basis. Past days of the month are symbolized with "- "sign. Under the upcoming days the amount of the bookings are shown, how many of them is reserved and how many is tentative. In the heading the report summarizes the total amount and the number of reserved / tentative bookings.

ook	ing Fo	ecast												
aily Boo un-2013	king (reser	ved/tentative)	in time fram	ne: 14.06.20)13 - 30.06.:	2013								
	Day <u>1</u> 1wSt	2	3	4	5 - -	6	<u>7</u> -	<u>8</u> - -	9 -	10 - -	11 - -	12 - -	13 - -	14 131 6 / 0
	15 48 2 / 0	16 15 1 / 0	17 76 4/0	18 0 0/0	19 0 0 / 0	20 0 0 / 0	21 0 0 / 0	22 0 0/0	23 0 0/0	24 0 0 / 0	25 0 0 / 0	26 0 0/0	27 0 0/0	28 0 0/0
	29 87 6 / 0	30 0 0/0	31											
2013	Total [EUR] Jun												
VAT. Net Total	21 333 351	335	:											
Tent. Def.	(